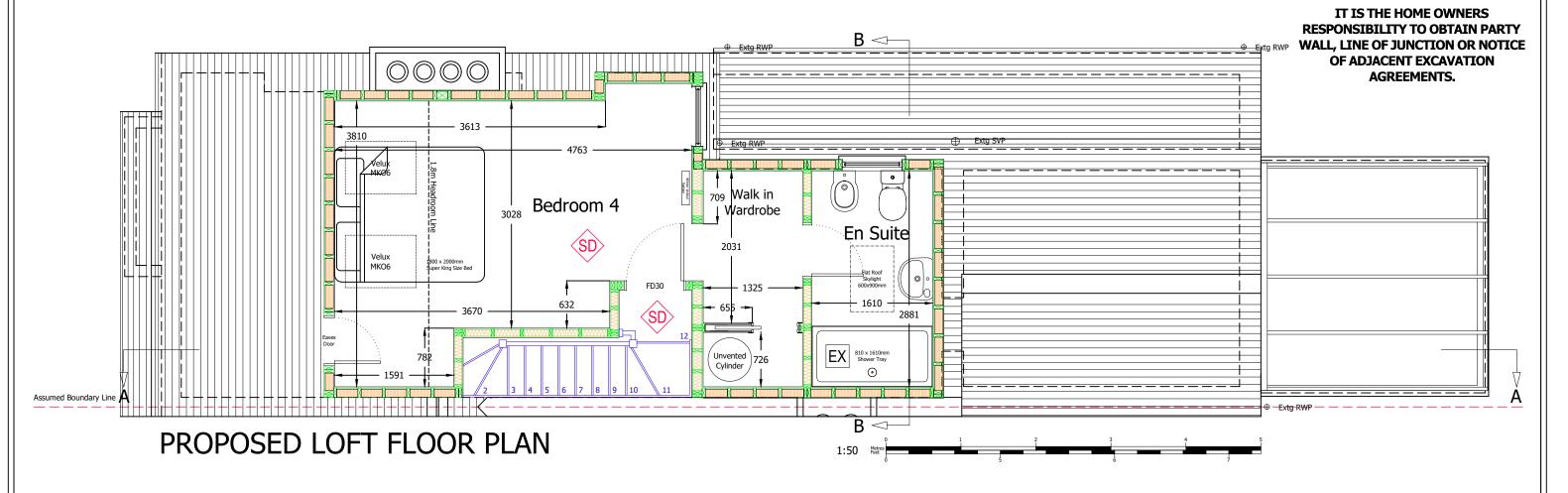


Copyright Measured and Drawn Ltd.

This drawing is the property of Measured and Drawn Ltd and as such is the subject of Intellectual Property Rights including copyright and design rights. You must not reproduce, copy, loan or submit this drawing to any other party without the written consent of Measured and Drawn Ltd.

Dimensions whether scaled or figured are for Planning & Building Control approvals only. The General Contractor is responsible for the verification of all dimensions on site and must inform Measured and Drawn Ltd of any discrepancies prior to the setting out or ordering of materials.



Client Name (s): Mr & Mrs Sample

Site Address: 1 Sample Road

Sample Town SAM PLE

Local Authority:

Drawing Title:

Project Description: Loft Conversion

Wycombe District Council

Proposed Loft Floor Plan

Drawing Number: Drawing 3

Date issued:

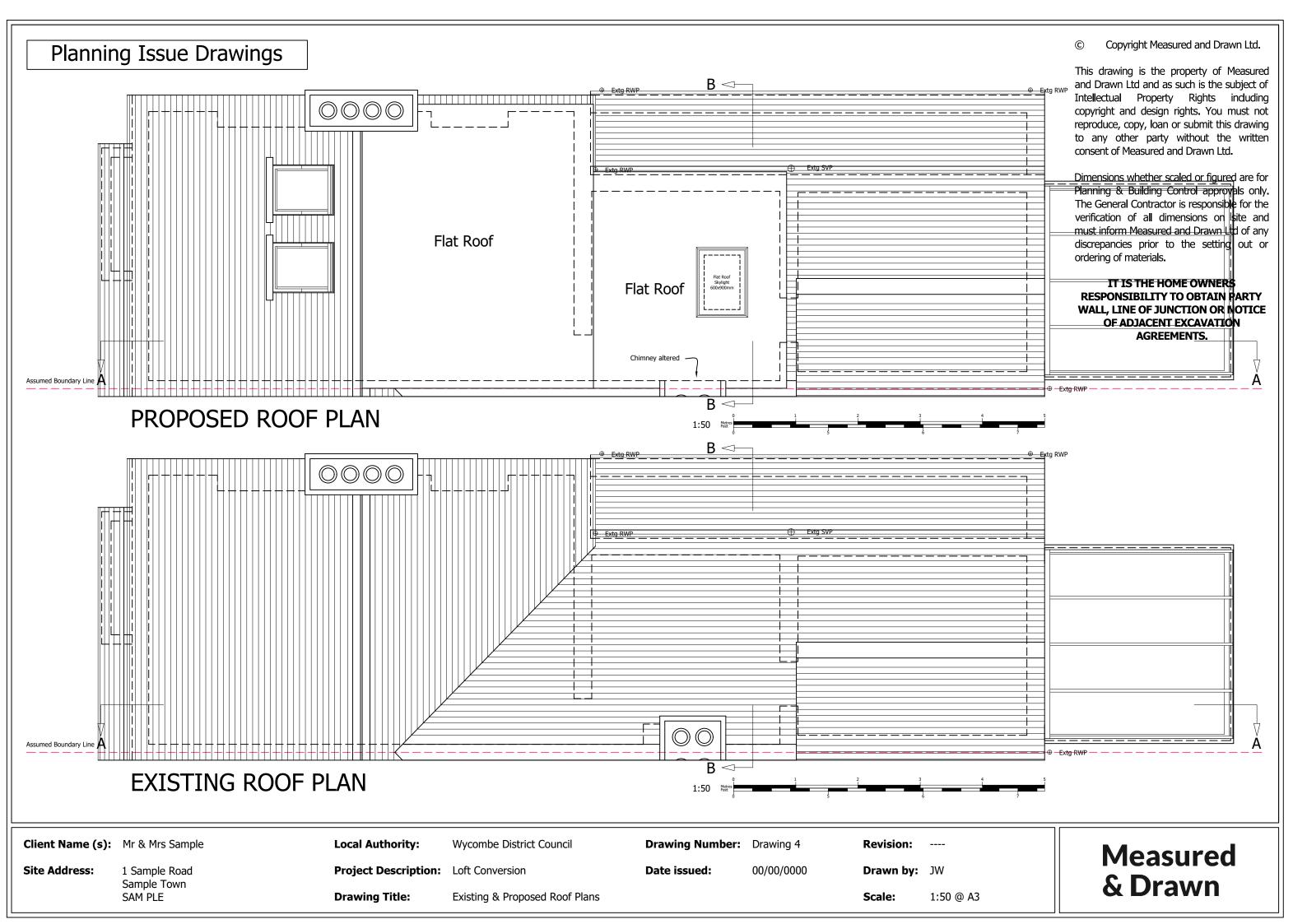
00/00/0000

Revision: ----

Drawn by: JW

Scale:

1:50 @ A3



Planning Issue Drawings **EXISTING FRONT EXISTING LEFT SIDE ELEVATION ELEVATION EXISTING REAR EXISTING RIGHT SIDE ELEVATION ELEVATION** Client Name (s): Mr & Mrs Sample **Local Authority:** Wycombe District Council **Drawing Number:** Drawing 5 Revision: ----**Site Address: Project Description:** Loft Conversion 00/00/0000 Drawn by: JW 1 Sample Road Date issued: Sample Town

Existing Elevations

Drawing Title:

SAM PLE

© Copyright Measured and Drawn Ltd.

This drawing is the property of Measured and Drawn Ltd and as such is the subject of Intellectual Property Rights including copyright and design rights. You must not reproduce, copy, loan or submit this drawing to any other party without the written consent of Measured and Drawn Ltd.

Dimensions whether scaled or figured are for Planning & Building Control approvals only. The General Contractor is responsible for the verification of all dimensions on site and must inform Measured and Drawn Ltd of any discrepancies prior to the setting out or ordering of materials.

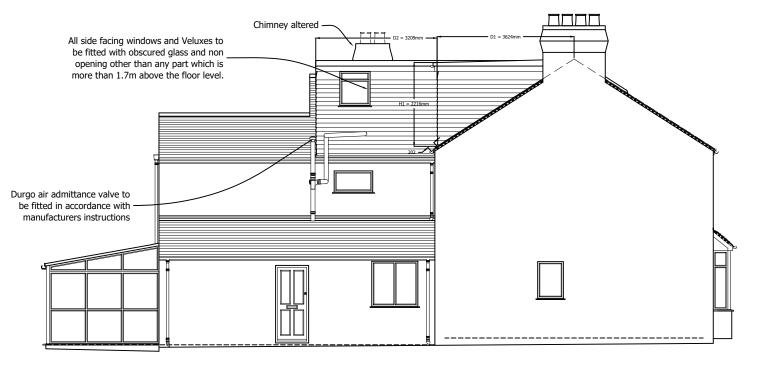
IT IS THE HOME OWNERS
RESPONSIBILITY TO OBTAIN PARTY
WALL, LINE OF JUNCTION OR NOTICE
OF ADJACENT EXCAVATION
AGREEMENTS.

Measured & Drawn

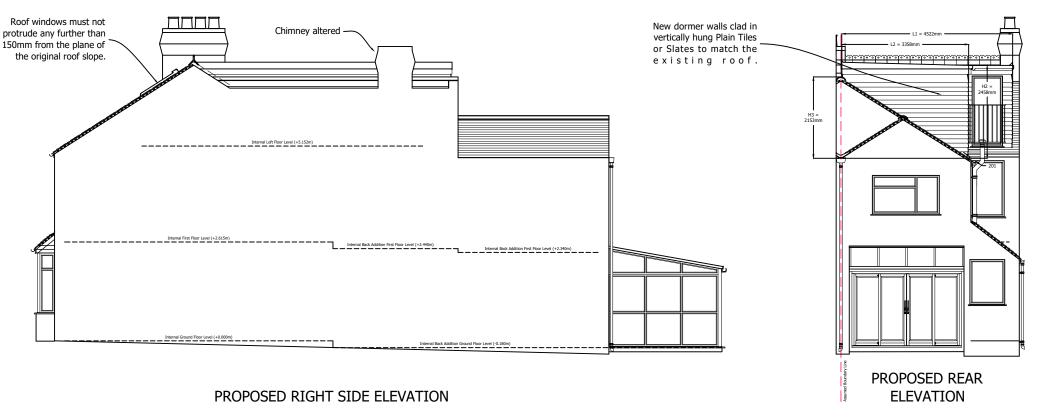
Scale:

1:100 @ A3





PROPOSED LEFT SIDE ELEVATION



Copyright Measured and Drawn Ltd.

This drawing is the property of Measured and Drawn Ltd and as such is the subject of Intellectual Property Rights including copyright and design rights. You must not reproduce, copy, loan or submit this drawing to any other party without the written consent of Measured and Drawn Ltd.

Dimensions whether scaled or figured are for Planning & Building Control approvals only. The General Contractor is responsible for the verification of all dimensions on site and must inform Measured and Drawn Ltd of any discrepancies prior to the setting out or ordering of materials.

IT IS THE HOME OWNERS RESPONSIBILITY TO OBTAIN PARTY WALL, LINE OF JUNCTION OR NOTICE **OF ADJACENT EXCAVATION** AGREEMENTS.

Volume Calculations:

V1: Volume Added by Main Dormer

= 4.52m

= 2.22m

D1 = 3.62m

 $V1 := ((2.22 \times 3.62)/2) \times 4.52 = 18.16 \text{m}^3$

V2 : Volume Added by Rear Dormer

L2 = 3.36m

H2 = 2.46m H3 = 2.15m D2 = 3.21m

 $V2 := (2.46 \times 3.36 \times 3.21) - ((3.36 \times 2.15 \times 3.21)/2) = 14.94 \text{m}^3$

Total Volume Added by Whole Development = 33.1m³

Client Name (s): Mr & Mrs Sample

Site Address: 1 Sample Road Sample Town SAM PLE

Local Authority:

Drawing Title:

Project Description: Loft Conversion

Wycombe District Council

Proposed Elevations

Drawing Number: Drawing 6

Date issued:

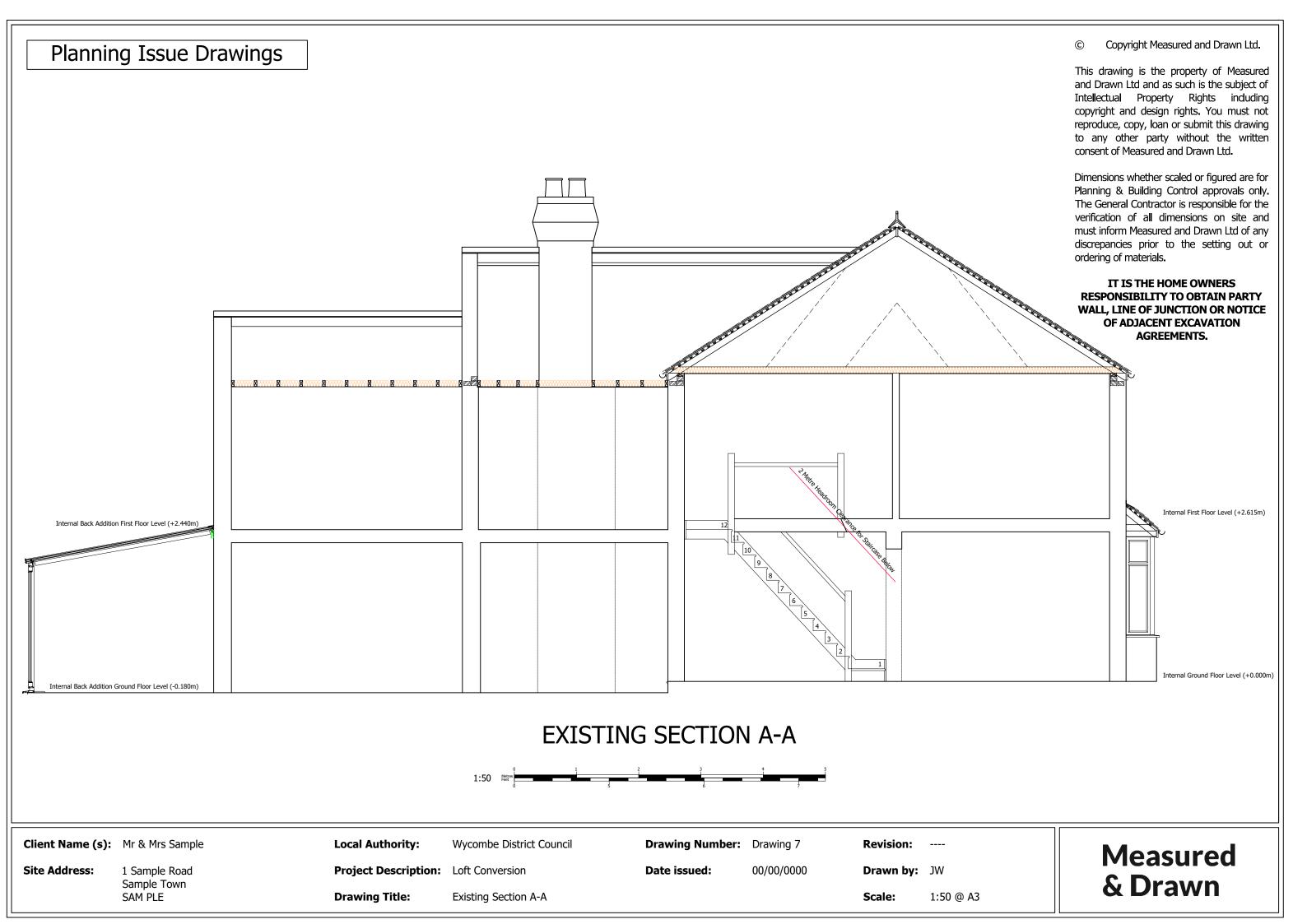
00/00/0000

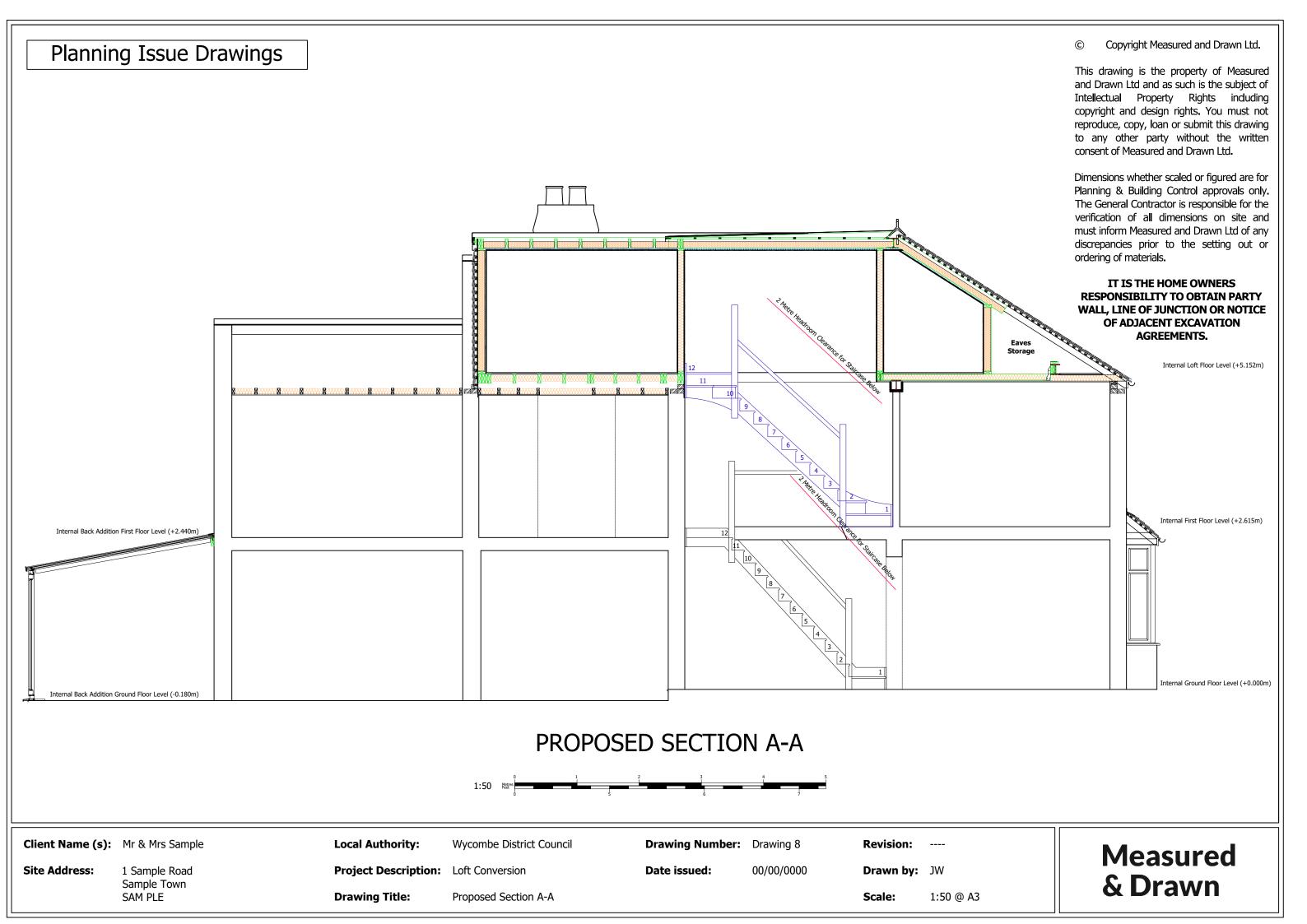
Revision: ----

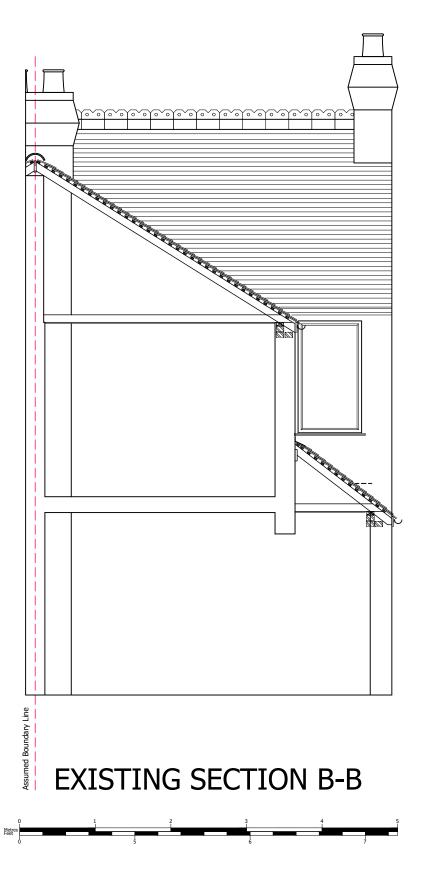
Drawn by: JW

Scale:

1:100 @ A3







Copyright Measured and Drawn Ltd.

This drawing is the property of Measured and Drawn Ltd and as such is the subject of Intellectual Property Rights including copyright and design rights. You must not reproduce, copy, loan or submit this drawing to any other party without the written consent of Measured and Drawn Ltd.

Dimensions whether scaled or figured are for Planning & Building Control approvals only. The General Contractor is responsible for the verification of all dimensions on site and must inform Measured and Drawn Ltd of any discrepancies prior to the setting out or ordering of materials.

IT IS THE HOME OWNERS RESPONSIBILITY TO OBTAIN PARTY WALL, LINE OF JUNCTION OR NOTICE OF ADJACENT EXCAVATION AGREEMENTS.

Client Name (s): Mr & Mrs Sample

Site Address: 1 Sample Road Sample Town

SAM PLE

Local Authority:

Drawing Title:

Project Description: Loft Conversion

Wycombe District Council

Existing Section B-B

Drawing Number: Drawing 9

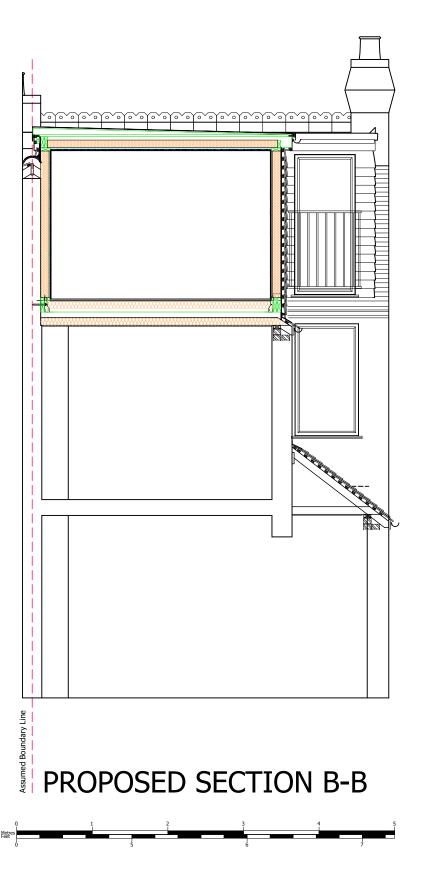
Date issued:

00/00/0000

Drawn by: JW

Revision: ----

Scale: 1:50 @ A3



Copyright Measured and Drawn Ltd.

This drawing is the property of Measured and Drawn Ltd and as such is the subject of Intellectual Property Rights including copyright and design rights. You must not reproduce, copy, loan or submit this drawing to any other party without the written consent of Measured and Drawn Ltd.

Dimensions whether scaled or figured are for Planning & Building Control approvals only. The General Contractor is responsible for the verification of all dimensions on site and must inform Measured and Drawn Ltd of any discrepancies prior to the setting out or ordering of materials.

IT IS THE HOME OWNERS RESPONSIBILITY TO OBTAIN PARTY WALL, LINE OF JUNCTION OR NOTICE OF ADJACENT EXCAVATION AGREEMENTS.

Client Name (s): Mr & Mrs Sample

Site Address: 1 Sample Road Sample Town

SAM PLE

Local Authority:

Drawing Title:

Project Description: Loft Conversion

Wycombe District Council

Proposed Section B-B

Drawing Number: Drawing 10

Date issued:

00/00/0000

Drawn by: JW

Scale: 1:50 @ A3

Revision: ----